

Q1 Market Observations



Q1 Market Activity Snapshot

\$43.7B

2022 Q1 Loan Originations

\$14.6B

Total Active Loans as of March 31, 2022

\$27.8B

Q1 Derivatives Notional Value Traded

\$11.4B

Q1 Spot Volume Traded

Introduction

Against a backdrop of a weak crypto market weighed down by macroeconomic concerns around the outlook for liquidity and the impact of the war in Europe, Genesis achieved notable growth in most of its operations. This highlights the expanding interest in crypto asset allocations and trading strategies, despite lower overall crypto market volumes and high levels of uncertainty throughout almost all asset types. We are seeing institutions continue to develop their crypto strategies and strengthen their understanding of the industry, along with deeper engagement with the broad range of products and services that Genesis can offer.

Over the following pages, we provide a breakdown of our lending, derivatives, spot and custody activities across Q1 2022, along with in-depth insight from our lending and derivatives desks. With this, we hope to shed light on the evolution of crypto asset markets as well as the expansion of Genesis' activity in the space.

Selected highlights include:

- → In Q1 2022, the USD amount of active loans outstanding grew to \$14.6 billion, a level 17% higher than at the end of the previous quarter, and 62% higher than at the end of Q1 2021.
- → As of March 31, cumulative originations had reached \$195 billion.
- → The notional volume traded by the derivatives desk in Q1 reached \$27.6 billion, up over 33% from Q4.
- → Assets under Genesis custody increased by 23% over Q1.
- → The USD volume of assets moved from Genesis Custody to our trading or lending desks increased by 141% vs. Q4.
- → Genesis headcount increased ___% over the quarter to reach ___ employees spread across three continents and multiple time zones. TKTK

More Information

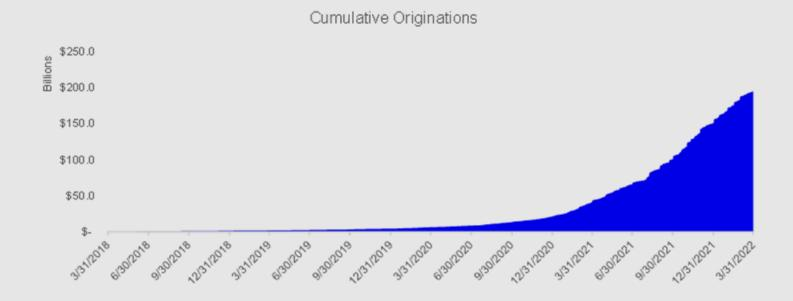
To learn more about Genesis, or to work together with the Genesis team, contact us at:

info@genesistrading.com www.genesistrading.com

1 Genesis Q1 Results

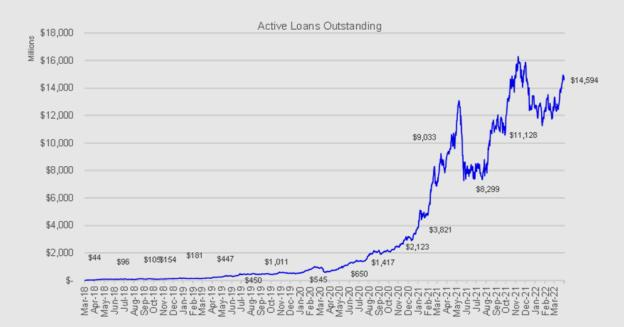
Lending

Despite a market environment faced with many uncertainties as valuations across all crypto assets nearly halved from November peaks, the Genesis lending desk originated over \$43.7 billion in loans in Q1 2022, bringing cumulative originations since inception in March 2018 to \$195 billion.



Active loans outstanding climbed to \$14.6 billion to close the quarter, up 16.7% from the end of 2021. This is especially notable given the 4.9% drop in the BTC price and the 15.2% fall¹ in the ETH price over the quarter. Despite the weak market environment, Genesis saw a strong level of activity mainly due to organic volume driven by new institutions entering the industry and by increasing demand for cash loans. This has allowed Genesis to capitalize on its core competitive strengths as a leading digital asset prime broker.

¹ Calculated according to the Coin Metrics reference rate at 0:00UTC.



Our portfolio mix continues to skew towards cash, which now represents close to 50% of our overall active book. This weighting is the highest since Genesis' inception and indicates both compressed basis spreads across major crypto assets indicating continued inflow of cash supply, as well as Genesis' improved access to cash supply from different sources.

This quarter, we highlight the growing institutionalization from traditional sources of capital. Regional, crypto-progressive banks such as Silvergate and Signature have significantly expanded their scope in crypto financing, not only providing loans to CeFi players such as Genesis, but also to several crypto-native, cash flow generating businesses. We specifically highlight Silvergate's \$205 million loan to MacroStrategy LLC (a subsidiary of MicroStrategy, Inc), which was structured as a BTC collateralized margin loan. Several other regional banks such as BankProv, Customer's Bank and Cross River have also more recently expanded their coverage to provide financing for high quality, cryptonative businesses and emerging fintechs. Specifically, with BankProv we note an expansion of USD services through Banking as a Service APIs, on/off ramps, and virtual ledgers with payment solutions. This represents a significant shift from previous cycles and continues to indicate growing confidence in cryptocurrency as an institutional asset class.

The weighting of BTC in the loan portfolio was slightly higher than in Q4 largely due to organic originations, but term basis trading opportunities compressed throughout the quarter. The weighting of ETH trended downward over Q1 to levels last observed in Q4 2020, although growing interest in staking, especially with the approaching Eth2 merge, has presented opportunities to generate yield in DeFi. Interestingly, other token loan originations grew slightly throughout the quarter. While this is partially due to the valuation uplift of certain layer-1 ETH alternatives, Genesis has been able to actively source from its institutional pipeline to meet counterparty demand for delta-neutral or hedging strategies.

Crypto Lending Market Insight

Asset	3/31/2021	6/30/2021	9/30/2021	12/31/2021	3/31/2022
ВТС	42.8%	42.3%	32.4%	27.5%	28.7%
ETH	27.0%	27.9%	32.0%	25.7%	16.0%
USD and Stablecoins	21.0%	21.1%	29.5%	39.9%	48.0%
Other	9.3%	8.7%	6.1%	7.0%	7.3%

(\$ in mm, except BTC Price)	9/30/2021	12/31/2021	3/31/2022	QoQ Growth
Cumulative Originations	\$100,957	\$151,588	\$195,263	28.8%
Active Loans	\$11,128	\$12,502	\$14,594	16.7%
BTC Price	\$43,791	\$46,306	\$45,539	-1.7%

Derivatives

Genesis saw another record quarter in derivatives trading activity with over \$27.6 billion in notional value traded globally. This figure includes bilateral OTC, negotiated block trades and exchange-traded volumes, representing 33% quarter-on-quarter growth.

Other notable milestones:

- → In Q1, Genesis was #1 in market share for blocked BTC and ETH Deribitcleared derivatives via Paradigm with over \$6.6 billion transacted.
- → Genesis traded \$4.7 billion notional in altcoin derivatives. This was our highest quarterly total yet as we continue to prove our ability to help stakeholders hedge and speculate in even the most esoteric of markets.
- → The Genesis derivatives desk traded 61 different assets in the first quarter of 2022.
- → In March, we printed the first ever ETH and BTC Micro options trades on the CME.

OTC Spot

Results

The Genesis spot desk traded over \$11.4 billion in volume in Q1, a notable drop from Q4, reflecting the weaker market and declining spot volumes across the industry.

The trend toward greater diversification of assets seen over previous quarters, and reflected in our lending and derivatives desks, continued in Q1. BTC comprised 48% of the traded volume, in line with last quarter, while ETH saw a drop from 33% to 23% of total traded volume in Q1. The desk saw a notable increase in activity across assets such as LUNA, SOL, AVAX, ZEC, LINK, ATOM and GALA, to highlight a few.

Despite the weak market, OTC spot customers were 15% skewed to the buy side, with a 46/54 buy/sell ratio.

Custody

Assets under Genesis custody increased by 23% quarter-on-quarter, while the USD volume of assets moved from Genesis Custody to our trading or lending desks increased by 141% over the same period as we continued to integrate our lending and trading desk more tightly into our FCA-registered custodian.

The number of customers onboarded increased by 36% over the quarter, mainly large public and private mining companies, VC firms and other traditional asset managers on a global level on the back of our FCA registration as well as the roll out of 24/5 support.

SOL was Genesis Custody's largest asset increase over the quarter, up 70%, supporting the continuing diversification beyond BTC and ETH that we're seeing throughout our operations. Strong growth was also seen in BTC (+46%) and USDC (+62%) custody.

Conclusion

2 Q1 Crypto Lending Market Insight

-by Eugene Chang; Joshua Shaked

Crypto Lending Market Insight

Crypto Funding Opportunities

Since the middle of last year, we noted a macro trend occurring in which BTC was gradually becoming a smaller proportion of our portfolio mix. Part of the reason is the lack of opportunities in BTC cash and carry trades (basis trades) as the 3-month trailing, 3-month basis continued to compress especially during the first quarter of 2022. This can also be seen in the ETH basis, which used to trade at a slight premium to BTC. For Q1 2022, basis averaged about 4–5%, the lowest quarterly average we've seen in two years and notably lower than the 8-9% for the trailing 12 months witnessed throughout 2021. However, with growing loan origination mix in assets other than BTC/ETH/cash, we observed clients focusing on delta neutral trades in alts, especially in the SOL-LUNA-AVAX complex. Many clients are also focused on DeFi funding opportunities in these native layer-1 blockchains, sometimes offering more attractive rates than in typical ETH blockchain protocols.



Figure 1: FTX futures annualized rolling 3-month basis. Basis opportunities in both BTC and ETH averaged 4–5% during the quarter and reached trough levels of 2% in late February as bearish macro sentiment rolled over. There was a noticeable recovery heading towards the end of the quarter, but this is the first time that basis has remained at these levels in the past two years. (Source: Skew.com)

BTC basis continues to suppress as we note the influx of retail aggregators deploying to CeFi providers. We continue to observe this decline in

the basis trade opportunity, as highlighted in our quarterly report of Q3 2021. While this has provided opportunities for Genesis to source BTC at cheaper yields for clients, the use case for BTC is also gradually shifting from a yield-generative to a risk-protective asset. This is also evident in DeFi, where the main use case for WBTC (Wrapped BTC) is as collateral on lending protocols. Meanwhile, we observe growing comfort on the part of traditional financial institutions and fintech companies to underwrite margin loans using BTC as collateral, a stark contrast from previous cycles when BTC had yet to achieve growing mainstream acceptance, and more importantly, risk underwriters.

Crypto Lending Market Insight

Genesis has established itself as an integral player between traditional capital providers and crypto CeFi/DeFi participants. We continue to observe a gradual institutionalization in debt markets with increased bank participation, triparty repo structures and syndicated, high yield issuances. We highlight expanding BTC-backed loan offerings from banking providers such as Silvergate and Signature Bank, as well as corporate treasuries such as MicroStrategy's adopting BTC as an integral asset on their balance sheet and asset managers such as Van Eck and One River adopting digital asset strategies to diversify their offerings to clients. Meanwhile, Genesis remains focused on USD debt financing from multiple institutional pipelines as it is still challenging for cryptocurrency-focused firms to source USD capital. This is highlighted in our loan mix as we were able to successfully source cash during this quarter to help service our clients' capital requirements.

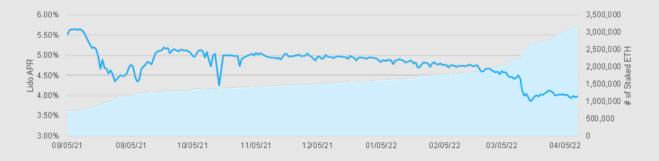


Figure 2: Lido staked ETH APR vs # of staked ETH on Lido. Typically, there is a negative correlation between rates and supply of staked ETH. We specifically highlight the huge inflow of ETH in March which correlates to the low basis yields observed between the futures vs spot markets. (Source: Dune Analytics @LidoAnalytical)

In ETH, we contrast the basis opportunity between ETH and staking (on platforms such as Lido) and highlight the growing supply since the second half of 2021. In March 2022, the Eth2 merge narrative emerged as a major catalyst that lifted valuation of ETH towards the end of Q1 2022. This served as a positive catalyst to the industry in an otherwise cautiously optimistic backdrop throughout the quarter as prices for major tokens remained rangebound. With ETH basis compressing and staking rewards on Lido higher (and less volatile), relatively, we observed an increase in supply of

staked ETH originating from both retail and institutional pipelines. Finally, we expect ETH funding costs to eventually increase towards the end of the year coinciding with rumors on the release date of the Eth2.

→ Crypto Lending Market Insight

Bridging the Gap between CeFi and DeFi

As part of Genesis' commitment to serve as the portal between traditional financial institutions and the digital asset space, we always expand upon opportunities to broaden our products and services to lead the industry in advancing innovation.

Another narrative to highlight in Q1 is the growing adoption of permissioned DeFi protocols such as Maple, TrueFi, GoldFinch, Clearpool, and others. Genesis is a stakeholder in Maple and an active participant in the ecosystem. We are confident in these projects that have developed permissioned gateways for institutions to access DeFi, bolstering industry KYC and AML standards while adapting to regulatory requirements. The automation of these platforms has promoted user-friendly experiences that are not only major competitive advantages of DeFi platforms, but are also processed under the same framework of traditional underwriting standards that are familiar to institutions. This clear value proposition is helping institutions be more confident entering into DeFi as many are beginning to launch pilot projects and strategies.

This quarter, Genesis has also partnered with Compound through its Compound Treasury service to continue our ecosystem partnership with major DeFi platforms. Compound Treasury has created a platform to enable financial institutions to access the benefits of the Compound protocol, which extends over-collateralized loans in a compliant manner adhering to regulatory guidelines. We believe that institutional adoption would require meeting these standards for DeFi protocols, and as such are honored to have the opportunity to work with one of the leading DeFi players in our industry to establish this groundwork.

As a result of increased institutional capital inflow to regulated crypto markets, the basis opportunity on regulated, centralized exchanges has compressed. While institutional capital is willing to deploy to regulated crypto markets, unregulated areas such as DeFi remain underserved and inefficient. The next frontier of crypto yield inefficiency might converge to DeFi.

Some popular yield opportunities in DeFi today include Anchor Protocol and Maple Finance. Anchor and Maple are both credit protocols that foster two-sided marketplaces for lenders and borrowers. Maple's platform focuses on servicing unsecured credit to institutional borrowers, whereas Anchor is user agnostic and operates on an overcollateralized basis. Anchor pays a fixed 19.5% APY to UST depositors, which is largely subsidized by a dwindling \$300 million UST yield reserve. Maple pays a variable 12—14% APY to USDC depositors, depending on the pool, which is subsidized by the protocol's MPL tokens.

→ Crypto Lending Market Insight

For institutions that can solve for DeFi counterparty risk, smart contract security risk and compliance risk, the rewards are large. As more institutions look to DeFi as a yield source, there's greater demand for institutional DeFi infrastructure.

Over Q1 2022, we've noticed that institutions are slowly positioning themselves to take advantage of DeFi market inefficiencies. In early March, Avalanche announced a \$290 million incentive fund to spur the development of subnets, Avalanche's horizontal scaling solution. A portion of the incentive fund will be allocated to building out a permissioned DeFi subnet that enables participating institutions to interact with DeFi in a permissioned environment.

In other news, FIS, a leading technology provider to banks and capital markets firms, is <u>partnering</u> with Fireblocks in an attempt to onboard tradfi firms to institutional DeFi products like Aave Arc. BloXroute, a DeFi infrastructure firm that helps users get superior trade execution by frontrunning the mempool, <u>raised</u> \$80 million in a Series B round from SoftBank, Jane Street and others. The raise shows that big trading firms and market makers are mulling DeFi participation by investing in infrastructure that enhances trade execution and on-chain finality.

Verite, a decentralized identity standard developed with support from Circle, Centre, Coinbase and Block, <u>announced</u> in February 2022 that it is building an open-source standard for sharing, issuing and verifying digital identity. Along with its involvement in Verite, Circle is simultaneously <u>seeking</u> a U.S. crypto bank charter. As USDC looks set to become a regulated, FDIC-insured product issued by banks and financial institutions, some believe that USDC will no longer be able to freely circulate in permissionless DeFi markets. Ultimately, it is possible that the DeFi stablecoin market converges to a dichotomy between permissioned and permissionless markets, where USDC dominates permissioned DeFi, and decentralized stablecoins like DAI, UST, and FRAX circulate in permissionless DeFi.

3 Q1 Crypto Derivatives Market Insight

- by Gordon Grant; Ravi Doshi

Crypto Lending Market Insight

Risk Reversal

The seasonal slide in crypto that began post-Thanksgiving 2021 accelerated into the start of Q1 2022. Crypto market caps cascaded lower in unison as global inflation (particularly in the U.S.) hit multidecade highs. The bond markets successively breached key levels after the 10-year yield surpassed 1.8% in early January. From there, rates ripped higher to ~2.5%, sending shockwaves through all corners of the market. Crypto initially faltered in sympathy as BTC plumbed \$35k and ETH crashed below \$2,400, roughly 25% and 35% lower than the start of the year.

However, conflict in Europe weighed just as heavily in driving price action and ultimately led to extremely choppy markets. Throughout the quarter, Bitcoin's narrative ricocheted between competing alter egos: a high-beta risk asset tightly correlated to tech in a stock-market swoon; or a decentralized store of value against the backdrop of shocking CPI prints and geopolitical instability.



Chart: BTC's correlation to Nasdaq spikes higher in Q1.

BTC realized correlations, implied volatility and skew gyrated with spot prices as markets repriced Fed policy expectations post-Russia's invasion of Ukraine. Sentiment swung from near certainty of incoming lower lows in crypto with ~9 rate hikes looming, to optimism of a new bull market on the heels of Russia's excommunication from the SWIFT network and the freezing of its USD reserves abroad. Bitcoin's growing global adoption as a non-sovereign, immutable store of value began to feel more certain than ever before. Against this narrative, BTC swiftly moved higher from \$37k to \$45k taking the rest of the crypto market with it.

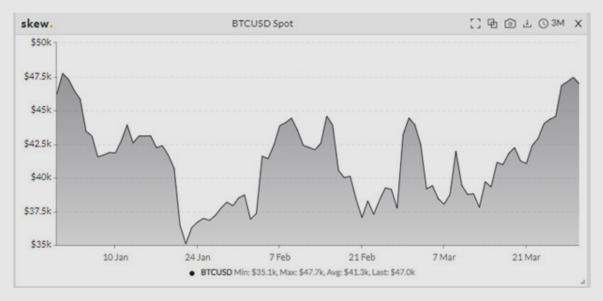


Chart: Q1'22 Historical BTC price action showcasing the steep drop in prices at the start of the year, followed by choppy action throughout the quarter.

Implied volatilities saw their highest print of the quarter in late February as news of Russia's invasion spooked markets. Participants began to reach for gamma protection pushing 1-week IV's to over 87% in BTC. Without fail, natural hedgers saw this as a golden opportunity to sell rich premiums and began hammering meaty upside calls in the front end of the curve. These heavy market flows drove BTC vols back to a 6-handle in a hurry, before continued uncertainty around the potential for a world war saw vols creep up into the mid-70s over the coming weeks.

Notwithstanding the persistent whipsaw price action, demand for either protective downside or directional upside proved mostly fleeting, with vols hitting cyclical lows in the final days of the quarter. By the third week of March, 9-month BTC implied volatility was trading in the mid-60s and 9-month ETH vol was priced less than 10 points higher. Eventually, these

levels proved too cheap to ignore. Genesis highlighted to clients the value proposition of owning long-dated vega that was realizing above its implied vols and subsequently saw over \$500k of vega bought in a matter of days, a size that is unquestionably 'institutional grade'.

With exchange traded volumes of BTC options hovering near \$5 billion weekly even in a somewhat directionless market, and the material upsizing of outright ticket sizes, the crypto derivative arena is clearly attracting larger and larger players. However, while BTC and ETH prices tread water at similar levels to nearly a year ago, overall listed crypto derivatives volumes experienced a marginal quarter-on-quarter decline as traders continue to wait for prices to break out of the range. For Genesis however, Q1'22 marked another quarterly volume record for the derivatives business, with a ~33% increase from Q4'21. Thanks to broadening client engagement across a wider range of products, our market share continues to expand.

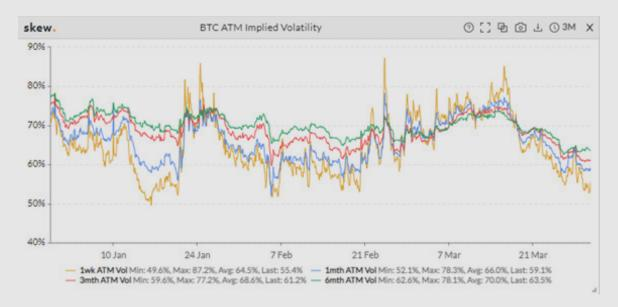


Chart: Q1'22 IV's showcasing the steep decline of vols into the end of the quarter

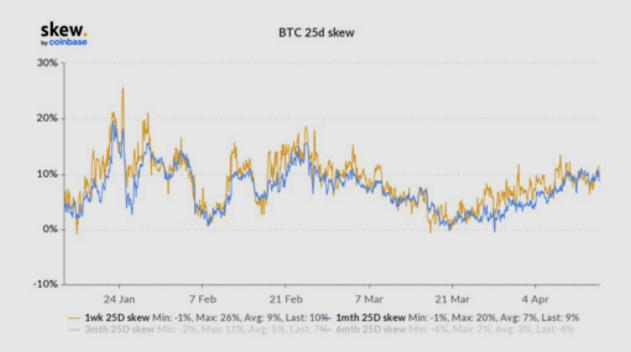


Chart: 25D skew seesawed with spot prices throughout the quarter, with a central tendency to puts remaining bid over calls.

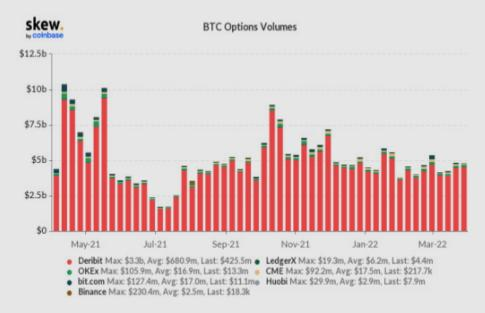


Chart: BTC listed options volumes showing a steady baseline near \$5 billion over the quarter, a marginal decline from Q4 2021.

As the breadth and quality of market participants grows, baseline volatility in the underlying asset continues to decrease. This reflects a greater market depth and capacity to absorb larger linear and non-linear derivatives flows. We are observing the crypto markets mature in real time: 90-day realized volatility is currently 17 vol points below the level

it was at in July of last year, while average options volumes are double what they were when Bitcoin fell back below \$40,000 at that time. This has led to a meaningful shift in perspective for vol traders: in 2022, BTC IVs in the 80's has been a screaming sale, whereas in 2021 it was a rather normal occurrence, neither rich nor cheap.

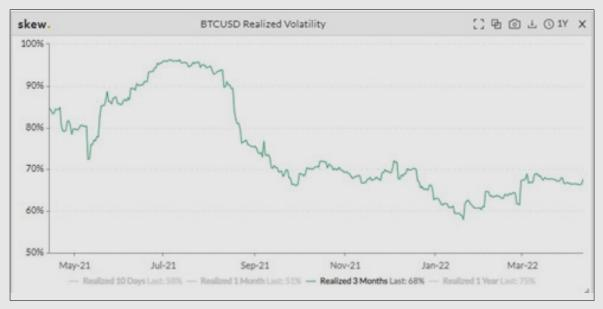


Chart: 90-day historical realized volatility over the past year. Overall market maturation is resulting in lower levels in BTC realized volatility.



Chart: BTC 2-week/2-month options volume in USD vega terms over a 12-hour rolling window has regularly exceeded \$20k of vega (nearly 75% of the time), reflecting consistent demand for the equivalent of ~1000 BTC units of benchmark front month 20 delta option, one of the most frequently traded instruments in our analytics.

Surging Stablecoin Interest

Crypto Lending Market Insight

Time will tell whether the aforementioned end-of-quarter appetite for vega in crypto majors represents a cyclical bottom or if it simply reflects demand for a proxy hedge against pervasive uncertainty. The latter dovetails neatly with the banner derivatives' trade of the quarter: short USDT.

While the much-bandied transaction <u>made headlines</u> in late March, cumulative interest expressing the bearish USDT thesis was robust well before the news broke. While shorting an asset which is designed to be capped at parity appears to require no further optionality, the derivatives desk saw substantial interest to put on the short tether trade not just in OTC forwards but also via options. Notwithstanding the challenge of pricing an essentially binary outcome, nonlinear derivatives on stablecoins continue to gain interest from the traditional financial community.

Counterparties around the world have strongly differing views on USDT: many crypto-native firms are comfortable with the risk profile of USDT and view it as foundational to their trading and payments businesses, but many traditional financial institutions look through to tether's underlying reserves to evaluate its credit risk. Given the size of the USDT market and its centrality to crypto liquidity, we've been able to facilitate large sizes on both sides of this trade.

While the USDT short is set to play out over quarters to come, LUNA, the obverse of another major dollar stable UST, was also a key saga of the first three months of 2022. Insofar as non-crypto natives took a deep-dive on the potential vulnerabilities of tether, the crypto-native community was locked in its own existential debate about the viability of the Terra protocol and the potential for a disorderly unwind of the algorithmic stablecoin that is UST. Though of a lower order of magnitude, Genesis saw consistent, broadening two-way engagement with its client base to position around the now fourth largest circulating stablecoin in the market.

The fate of both LUNA and UST depends on a symbiotic functional relationship between them, and the notion that a sudden decrease in UST demand could necessitate a LUNA supply shock became a regular feature of Q1 FUD. This phenomenon drove demand for downside in the January sell-off that saw LUNA break below \$50, and it similarly engendered a significant boost in demand for calls and call spreads on the impressive recovery that pushed LUNA back above \$100.



Chart: LUNA/USD price action in Q1 showing the abrupt sell-off from \$90 to \$50 and stunning reversal to end the quarter at nearly \$106.

During the rally in LUNA, UST deposits swelled geometrically by billions of dollars as UST yield seekers could not pass up the juicy 19.5% interest offered through Anchor Protocol. This tremendous growth in UST market cap demanded a commensurate burn of LUNA tokens which pushed spot back into the triple digits. Throughout March, hedging interest emerged at those levels to lock in outsized gains, and as such, LUNA forwards and options became Genesis' top traded altcoin derivative over the quarter.

Genesis' capacity to not only advise on and price a diverse array of these novel trades, but also print tickets in the hundreds of millions to even billions of dollars is what sets us apart. Month after month we continue to attract the biggest names across crypto and tradfi who seek the ability to express their crypto market views in the most efficient way possible with one of the most reputable counterparties in the space.

4 Conclusion

Results

With the world's reserve currencies increasingly mired in geopolitical conflict and weakened by inflation, Bitcoin's moment—and perhaps that of the crypto asset class more broadly—has seemingly arrived. As adoption of cryptocurrency increases, it constitutes a growing portion of select foreign reserves, corporate treasuries and retail savings accounts around the world. Bitcoin and other cryptocurrencies may eventually be held by a large swath of sovereign states, state-owned enterprises and public institutions alongside their traditional holdings.

The deepening of the digital asset derivatives market will play a key part in that kind of monumental ascent to financial prominence. But in order for such a new world order to become reality, cryptocurrency markets must continue to mature. The ability of participants to efficiently hedge their risk in any market environment, and take directional and volatility-related views through derivative products, is an essential precondition.

What we have seen in the first quarter of 2022—particularly in terms of continued growth in our volumes, derivatives product offerings and client base—bodes well in this respect. As the premier derivatives dealer in the space, Genesis will continue to be at the forefront of this maturation process.

About Genesis

Results

Genesis is a full-service digital currency prime brokerage providing a single point of access for select qualified individuals and global institutional investors. Genesis combines unrivaled operational excellence, a seamless user experience, and best-in-class client service to provide the full suite of services global investors require to manage their digital asset portfolios.

The firm offers sophisticated market participants a fullyintegrated platform to trade, borrow, lend, and custody digital assets, creating new opportunities for yield while increasing capital efficiency for counterparties.

Stay Connected

For more information from this report, contact us at info@genesistrading.com, or call us at (212) 668-5921.

www.genesistrading.com

Twitter
LinkedIn
Facebook

Learn More About Our Services

About Genesis Genesis Prime Lending FAQ Custody FAQ

Q1 - 2022 Report By:

Eugene Chang

Associate, Institutional Lending echang@genesistrading.com

Noelle Acheson

Head of Market Insights nacheson@genesistrading.com

Jordan Goldman

Chief Marketing Officer jgoldman@genesistrading.com

Ravi Doshi

Trader, Derivatives + Spot

Gordon Grant

VP, QR and Trading ggrant@genesistrading.com

John Conneely

VP, Institutional Custody Sales jconneely@genesistrading.com

Sebastian Higgs

VP, Custody Services shiggs@genesistrading.com

Joshua Lim

Head of Derivatives jlim@genesistrading.com

Reed Werbitt

Director, Cash Trading rwerbitt@genesistrading.com

Roshun Patel

VP, Institutional Lending roshun@genesiscap.co

Disclosures

This research is for our clients only. Other than disclosures relating to Genesis, this research is based on current public information that we consider reliable, but we do not represent is accurate or complete. This research should not be relied upon as investment advice. The information, opinions, estimates and forecasts contained herein are as of the date hereof and are subject to change without prior notification. We seek to update our research as appropriate. Other than certain industry reports published on a periodic basis, the large majority of reports are published at irregular intervals as appropriate in the analyst's judgment. Genesis conducts a global prime brokerage service, integrating digital asset lending, trading, and custodial services. Genesis Global Trading, Inc., registered in the United States with the SEC as a broker-dealer, is a member of SIPC (https://www.sipc.org). SIPC coverage does not cover digital assets, virtual currency, cryptocurrency, or other related assets. Our salespeople, traders, and other professionals may provide oral or written market commentary or trading strategies to our clients and principal trading desks that reflect opinions that are contrary to the opinions expressed in this research. The analysts named in this report may have from time to time discussed with our clients, including Genesis salespersons and traders, or may discuss in this report, trading strategies that reference catalysts or events that may have a near-term impact on the market price of the digital assets discussed in this report, which impact may be directionally counter to the analyst's published price target expectations for such digital assets. Any such trading strategies are distinct from and do not affect the analyst's fundamental rating or commentary for such digital assets. We and our affiliates, officers, directors, and employees, will from time to time have long or short positions in, act as principal in, and buy or sell, the digital assets and securities or derivatives thereof, if any, referred to in this research. The views attributed to third party presenters at Genesis-arranged conferences, including individuals from other parts of Genesis or its parent, Digital Currency Group (DCG), and any affiliates or subsidiaries of thereof, do not necessarily reflect those of Genesis and are not an official view of Genesis. Any third party referenced herein, including any salespeople, traders and other professionals or members of their household, may have positions in the products mentioned that are inconsistent with the views expressed by analysts named in this report. This research is not an offer to sell or the solicitation of an offer to buy any security in any jurisdiction where such an offer or solicitation would be illegal. It does not constitute a personal recommendation or take into account the particular investment objectives, financial situations, or needs of individual clients. Clients should consider whether any advice or recommendation in this research is suitable for their particular circumstances and, if appropriate, seek professional advice, including tax advice. The price and value of any investments referred to in this research and the income from them may fluctuate. Past performance is not a guide to future performance, future returns are not guaranteed, and a loss of original capital may occur. Fluctuations in exchange rates could have adverse effects on the value or price of, or income derived from, certain investments. Certain transactions, including those involving futures, options, and other derivatives, give rise to substantial risk and are not suitable for all investors.